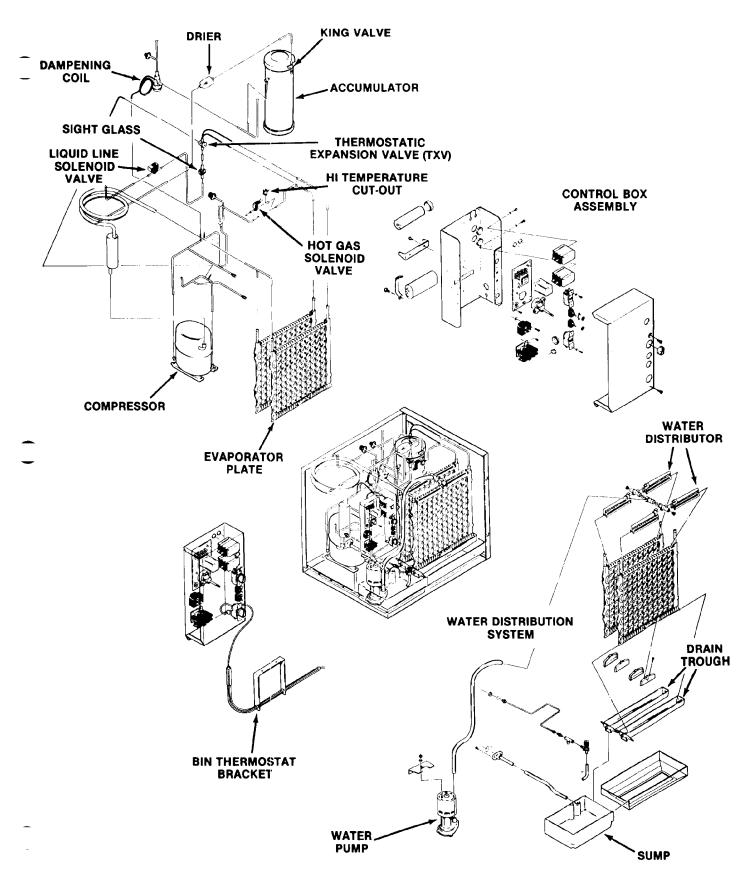
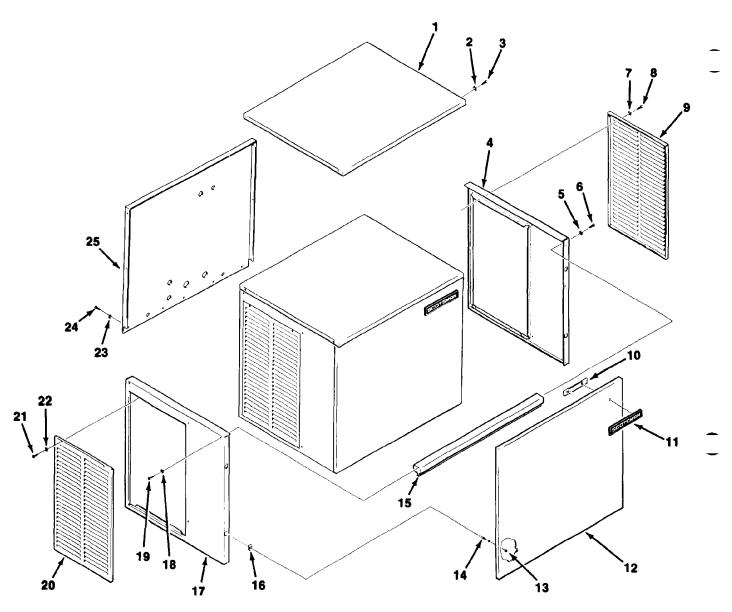
CM650R Parts List

Table of Contents

Cabinet Exterior
Cabinet Interior
Refrigeration
Water System
Control Box
Wiring Diagrams

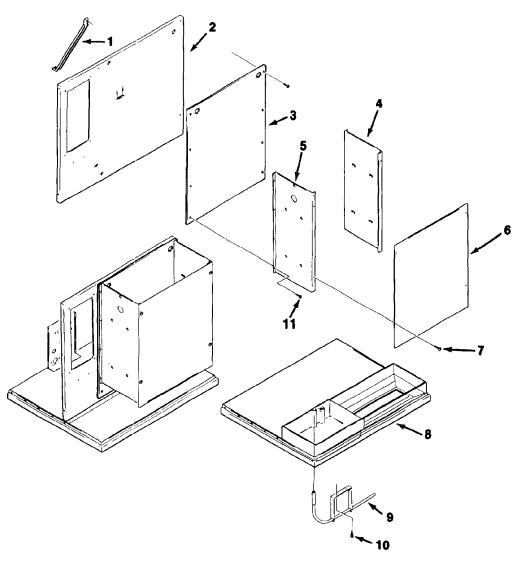


AUGUST, 1986 Page 3



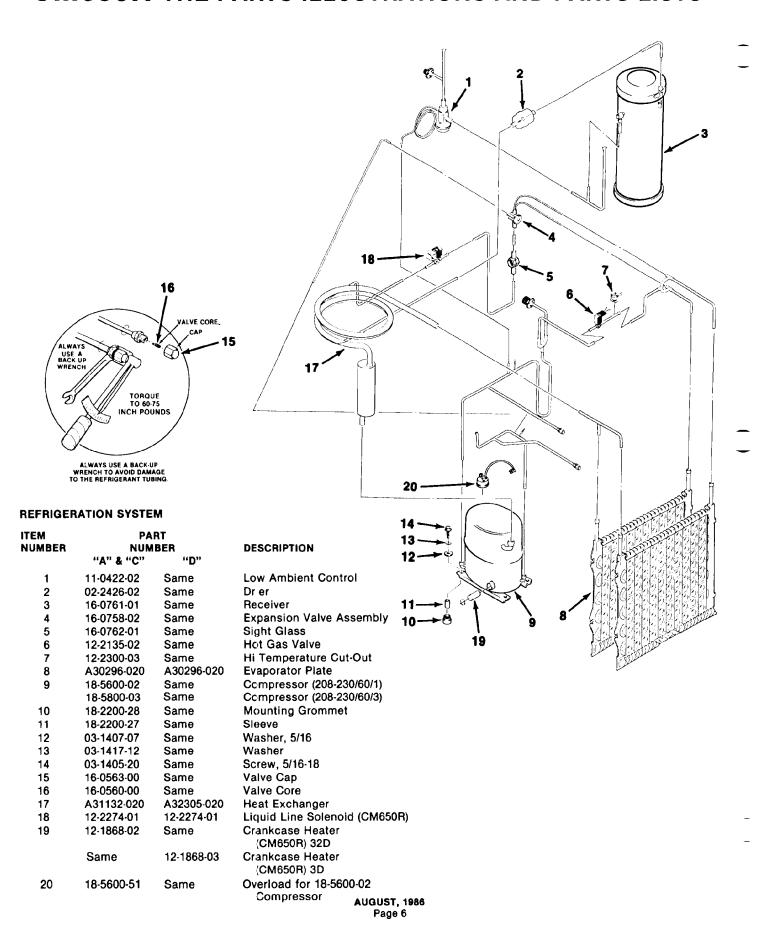
CABINET ASSEMBLY (PART I)

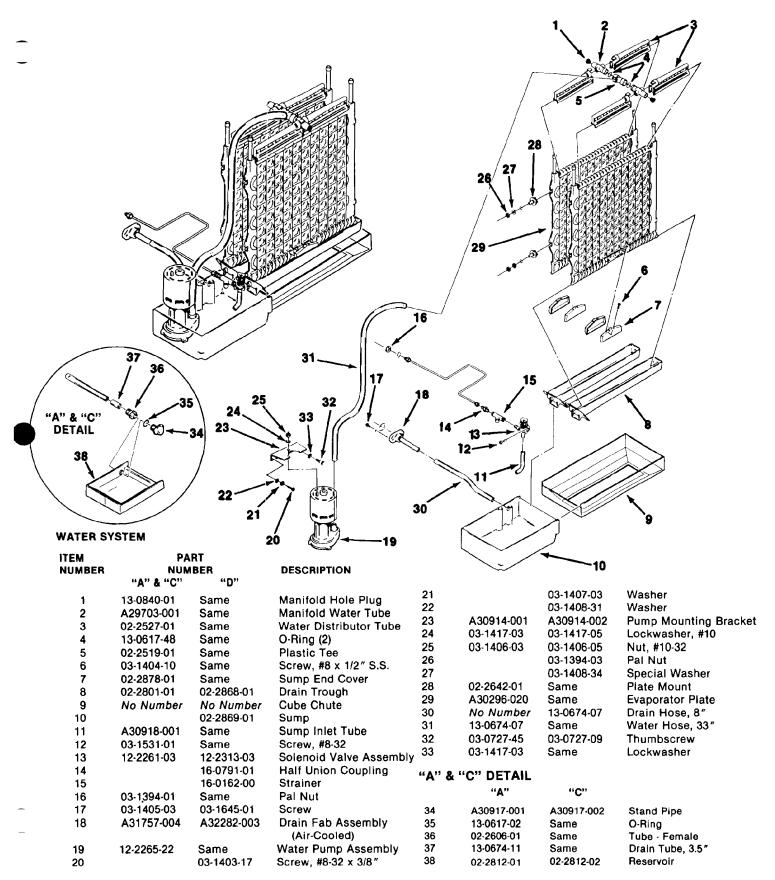
ITEM Number	PART Number		DESCRIPTION	ITEM	PART Number		DECORUNTION
HOMBEN	"A" & "C"	"D"	DESCRIPTION	NUMBER	"A" & "C"	''D"	DESCRIPTION
1	A31084-001	A32159-001	Top Panel, Enamel	13	03-1406-04	Same	Nut, #8-32
	A31084-002	A32159-002	Top Panel, Stainless Steel	14	15-0411-00	Same	Strike
2	03-1417-03	Same	Lockwasher	15	No Number	A32169-001	Front Support
3	03-1531-01	Same	Screw, #8-32	16	02-0836-00	Same	Cabinet Catch
4	A31086-001	A32162-001	End Panel (Right), Enamel	17	A31085-001	A32163-001	End Panel (Left), Enamel
	A31086-002	A32162-002	End Panel (Right), Stainless Steel		A31085-002	A32163-002	End Panel (Left), Stainless Steel
5	03-1417-03	Same	Lockwasher	18	03-1417-03	Same	Lockwasher
6	03-1531-01	Same	Screw	19	03-1531-01	Same	Screw
7	03-1417-03	Same	Lockwasher	20	A31242-001	A32161-001	Service Panel, Enamel
8	03-1404-12	Same	Screw, #8-32		A31242-002	A32161-002	Service Panel, Stainless Steel
9	A31242-001	A32161-001	Service Panel, Enamel	21	03-1404-12	Same	Screw, #8-32
	A31242-002	A32161-002	Service Panel, Stainless Stee	1 22	03-1412-03	Same	Lockwasher
10	03-0271-00	Same	Speed Nut	23	03-1417-03	Same	Lockwasher
11	15-0711-00	Same	Emblem	24	03-1531-01	Same	Screw
12	A30900-001 A30900-002	A32160-001 A32160-002	Front Panel, Enamel Front Panel, Stainless Steel	25	A31048-001	A32202-001	Back Panel, F.A.



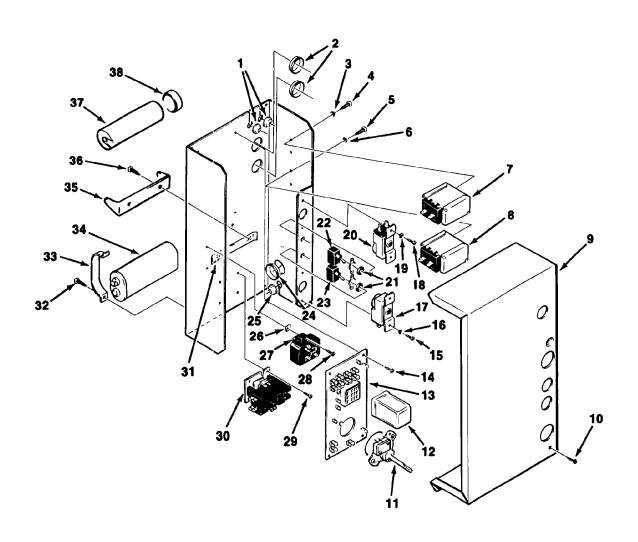
CABINET ASSEMBLY (PART II)

· · · · · · · · · · · · · · · · · · ·						
ITEM Number	PAI NUM		DESCRIPTION			
	"A" & "C"	"D"				
1	A30906-001	A32210-001	Support Brace			
2	A31151-002	A32158-001	Retainer F.A.			
3	02-2810-01	02-2867-01	Splash Panel			
4	A31080-001	A32172-001	Evaporator Bracket (Right)			
5	A31082-001	A32173-001	Evaporator Bracket (Left)			
6	A30897-001	A32165-001	Evaporator Plate Cover			
7	03-0727-05	Same	Thumbscrew			
8	A31217-001	A32153-001	Base			
9	A31099-001	A32262-001	Bin Thermostat Bracket			
10	03-0727-05	03-0727-09	Thumbscrew			
11		03-1531-002	Screw			





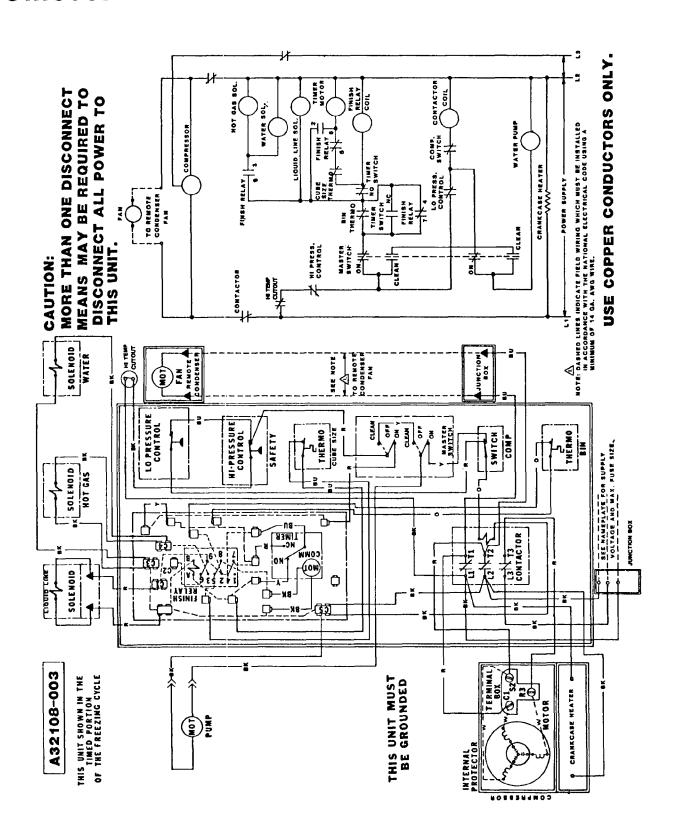
AUGUST, 1986 Page 7



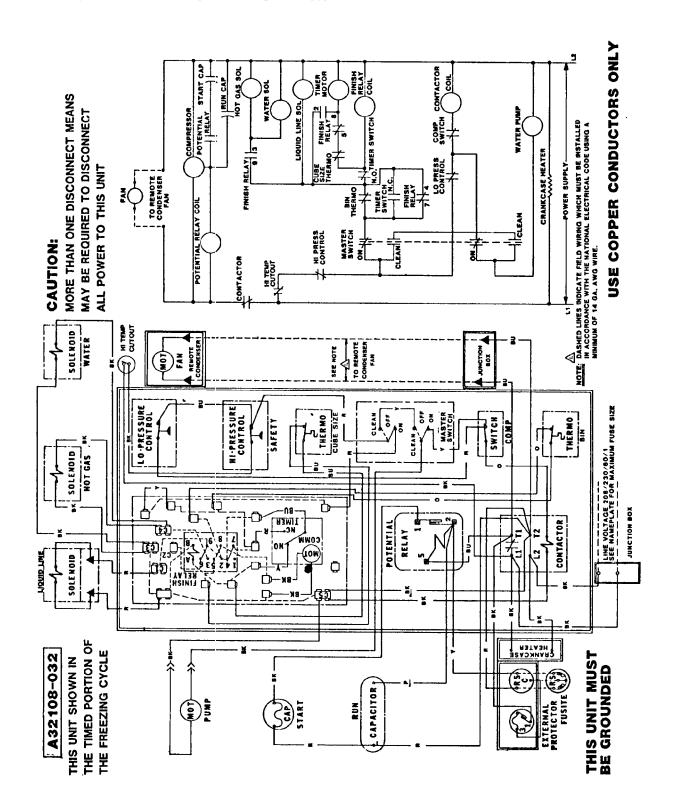
^^	N.	ro.	OI.	BOX
U	N	ıĸ	UL	DUX

ITEM NUMBER	PART NUMBER		DESCRIPTION	ITEM NUMBER	PART NUMBER		DESCRIPTION
NOMBEN.	"A" & "C"	"D"	5250m 115M	NOMBEN	"A" & "C"	"D"	5200iiii 110ii
1	13-0557-00	Same	Grommet	20	11-0435-01	Same	Cube Size Control
2	12-1213-10	Same	Snap Bushing	21	03-1417-16	Same	Tooth Lockwasher
3	03-1417-18	Same	Tooth Lockwasher (2)	22	12-0426-01	Same	Switch SPST
4	03-1403-02	Same	Screw, #6-32 (2)	23	12-0426-01	Same	Switch SPST
5	03-1403-02	Same	Screw, #6-32 (2)	24	12-1213-17	Same	Snap Bushing
6	03-1417-18	Same	Tooth Lockwasher (2)	25	13-0557-00	Same	Grommet
7	11-0420-01	Same	Lo Pressure Control	26	03-1423-01	Same	Speed Nut (1)
8	11-0429-01	Same	High Pressure Control	27	18-1903-33	Same	Potential Relay (208-230/60/1)
9	A30902-001	A32168-001	Control Box Cover				
10	03-1531-01	Same	Screw	28	03-1403-02	Same	Screw, #6-32 (2)
11	12-1980-02	Same	Timer	29	03-1403-15	Same	Screw, #8-32
12	12-1879-03	Same	Relay, 3PDT (208-230)	30	12-2048-02	Same	Contactor (208-230/60/3)
13	12-1912-01	Same	Circuit Board	31	03-1103-00	Same	Twin Speed Nut (1)
14	03-1403-02	Same	Screw, #6-32 (5)	32	03-1418-06	Same	Hex Screw, #10-24 x 1/2 (2)
15	03-1403-05	Same	Screw, #8-32 (2)	33	No Number	Same	Bracket, Run Capacitor
16	03-1417-03	Same	Tooth Lockwasher	34	18-1902-45	Same	Run Capacitor
17	11-0427-02	Same	Bin Thermostat	35	18-2200-39	Same	Start Capacitor Bracket
18	03-1403-05	Same	Screw, #8-32 (2)	36	03-1403-15	Same	Screw, #8-32 (2)
19	03-1417-03	Same	Tooth Lockwasher	37	18-1901-45	Same	Start Capacitor
				38	18-2200-38	Same	Start Capacitor Cap

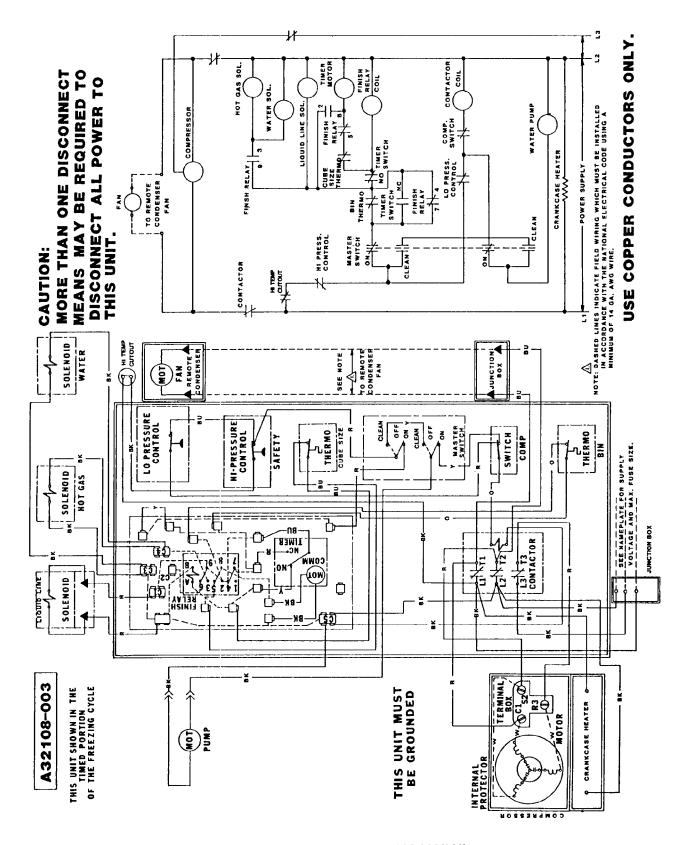
AUGUST, 1986 Page 8



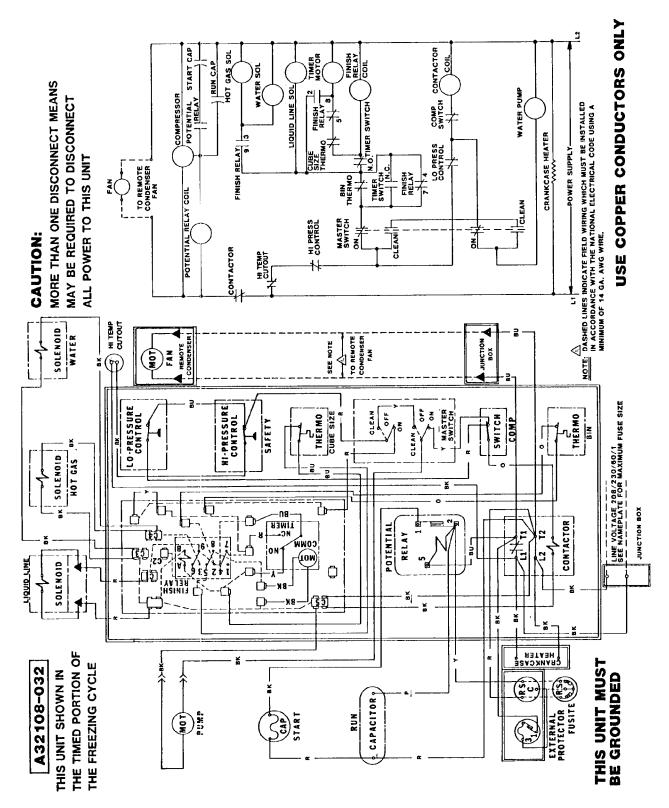
Use of the High Temperature cut-out begins with Serial Number 877650-02G



Use of the High Temperature cut-out begins with Serial Number 877650-02G



Wiring Diagram CM650RE-3D (208-220/60/3)



Wiring Diagram CM650RE-32D (208-230/60/1)